

TRUCK LOADER CRANE

TM-ZT500

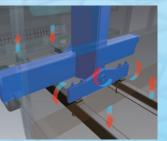
For Medium / Large Size Vehicles



TM-ZT500 Series

THREE-POINT SUPPORT SYSTEM (Equalizer Crane Support)

The equalizer crane support system protects the chassis frame by evenly distributing the load applied to the frame during vehicle traveling to prevent excessive stress from concentrating at any one point.



FULL CIRCLE, CONTINUOUS SLEWING

360-degree FULL CIRCLE, continuous rotation for more efficient operations.



ELECTROSTATIC PAINTING

Our high deposit and efficient electrostatic painting method, which maintains the external appearance fine and beautiful, prevents the machine from rusting, and provides uniform painting quality equally at every corner.



OPERATION LEVER

High performance and quick response operation levers are located at lower reachable positions for safe and efficient operation. No need to ride on the crane or stretch your arm. In addition, they are equipped with auto accelerator features. When the



boom telescoping lever, winch lever, boom elevating lever, boom swing lever, or jack lever is operated, the BIGGER HYDRAULIC TANK accelerator is activated automatically.


BIGGER HYDRAULIC TANK

A bigger size hydraulic tank of 90 L capacity for minimizing hydraulic oil temperature rise.



STRONG OUTRIGGER AND SAFETY LOCK

Strong and powerful outriggers with box strcuture jacks, an easy and safe double lock system and new universal float. The lock system is the same as advanced TADANO standard safety system.





BIGGER UNIVERSAL OUTRIGGER FLOAT


The universal float moves 360 degrees to fit to any ground for better stability with less ground pressure due to larger sized floats.





STRONG PENTAGONAL BOOM

TADANO's traditional strong pentagonal boom is thoroughly designed and well proven for its quality, strength and smoothness, with a rigid and fine-tuned telescoping boom providing comfortable crane operation.



AUTOMATIC SLEWING LOCK SYSTEM

The boom is locked securely to prevent accidental boom slewing out during driving.



TADANO

HOOK IN (Hook In model only)

TADANO original HOOK IN system enhances work efficiency. No more manual belaying. Just push the HOOK IN button and operate the hoist up lever for automatic hook stow.



OVERWINDING-SAFETY FUNCTION

In the hook-in model, this function stops crane operations (hoisting up, boom elevation, and boom extension) when the hook block touches the weight, to prevent the

hook block from hitting the boom head, and

warns the operator with the buzzer. In the standard model, this function gives alarms when the the hook block touches the the weight.





WINCH

An upgraded stronger winch motor provides a stable lifting operation.

CABLE FOLLOWER

(4- and 5-section boom models only)

The cable follower prevents disorderly cable (wire rope) winding by always pressing the cable onto the winch drum and puts the wire rope at a right position.

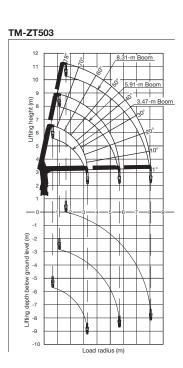
TM-ZT500 Series

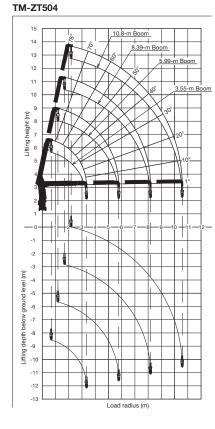
TECHNICAL SPECIFICATIONS

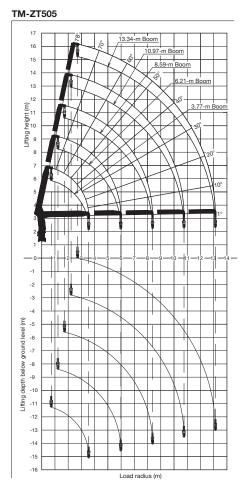
MODEL	TM-ZT503	TM-ZT503H	TM-ZT504	TM-ZT504H	TM-ZT505	TM-ZT505H					
CRANE CAPACITY	5,050 kg at 2.5 m (5-parts of line)										
BOOM	Fully hydraulic tel	escoping boom of	Fully powered partly synchronized telescoping boom of								
	pentagonal bo	ox construction	pentagonal box construction								
Number of sections	3			4	5						
Length	3.47 m–8.31 m			–10.8 m	3.77 m–13.34 m						
Extending speed	4.84 m / 18 s		-	n/21 s	9.57 m / 25 s						
Elevating range/speed	1° to 78° / 12 s										
Max. lifting height**	Approx. 10.3 m**			12.7 m**	Approx. 15.2 m**						
Max. load radius**	8.09 m**		10.5	8 m**	13.12 m**						
WINCH		notor driven.	Hydraulic motor driven. Spur gear								
		eed reduction,	speed reduction, provided with								
	provided with m	echanical brake.	mechanical brake and cable follower.								
Max. Single line pull	9.90 kN {1,010 kgf}										
Max. Single line speed	66 m/min. (at 4th layer)										
Wire rope (Diameter x length)	8 mm	x 67 m	÷	x 82 m	8 mm x 97 m						
SLEWING	Hydraulic motor driven. Worm gear speed reduction.										
	Continuous 360° full circle slewing on ball bearing slew ring. Automatic slewing lock.										
Slewing speed	2.5 min ⁻¹ {rpm}										
OUTRIGGERS	Manually extended sliders and hydraulically extended jacks.										
	Integral with crane frame.										
Extension width	Max.: 3.8 m Mid.: 3.0 m Min.: 2.20 m										
HYDRAULIC SYSTEM											
Pump	Single gear pump										
Control valves	Multiple control valves with integral safety valves										
STANDARD SAFETY DEVICES	 Load meter Load indicator Over-winding alarm Hook safety latch 										
	Hydraulic safety valves, check valves and holding valves •Level gauge •Anti-two-block device*										
SUITABLE TRUCKS	Gross vehicle mass 12,000 kg or more										

Model name with "H": Hook Stowing Device is equipped. * For crane with hook stowing device only. ** Boom deflection, and subsequent radius and boom angle change must be accounted for when applying load to hook.

WORKING RANGE







NOTES FOR TECHNICAL SPECIFICATIONS:

Operating speeds of the crane are guaranteed under the conditions that the pump delivery is 60 L/min.

NOTES FOR WORKING RANGE: Boom deflection, and subsequent radius and boom angle change must be accounted for when applying load to hook.

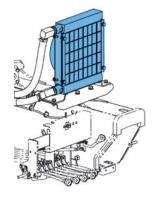
TM-ZT500 Series

RATED LIFTING CAPACITIES Crane strength rated capacities

· · · · · · · · · · · · · · · · · · ·														
TM-ZT503, ZT503H														
• 3.47-m boom														
Load radius (m)	2.5 and below				2.95							3.25		
Rated lifting capacity (kg)	5,050				4,050						3,700			
• 5.91-m boom														
Load radius (m)	2.95 b	nd elow	d low 3.8		4.1		4.5			5.0			5.69	
Rated lifting capacity (kg)		4,050 3,130			2,930			2,580			2,280		1,950	
• 8.31-m boom														
Load radius (m)	3.8 and below	4.1	4.	5	5.0	5	.5	6.0		6.5		7.0	7.5	8.09
Rated lifting capacity (kg)	3,130	2,930	2,5	80 2	2,280	2,0	30	1,83	0	1,680	1	,550	1,430	1,280
TM-ZT504, ZT504H														
• 3.55-m boom														
Load radius (m)	2.5 and below				2.95						3.33			
Rated lifting capacity (kg)	5,050						4,0	50					3,630	
• 5.99-m boom														
Load radius (m)	2.95 ar	nd elow	3.8		4.1			4.5				5.0		5.77
Rated lifting capacity (kg)	4,050				2,930			2,580			2,280			1,900
• 8.39-m boom														
Load radius (m)	3.8 and below	4.1	4.	.5	5.0		.5	6.0		6.5		7.0	7.5	8.17
Rated lifting capacity (kg)	3,130	2,930	2,5	580 2	2,280	2,0	030	1,83	0	1,680	1	,550	1,430	1,280
• 10.8-m boom														
Load radius (m)	4.5 and below	, 5	5.0 6			7.0		8.0		9	9.0 10.0		10.0	10.58
Rated lifting capacity (kg)	2,030		1,830 1,4)	1,230		1,080		ę	980 880		880	830
TM-ZT505, ZT505H														
• 3.77-m boom														
Load radius (m)	2.5 and below				2.85					3.55				
Rated lifting capacity (kg)	5,050				4,050					3,230				
• 6.21-m boom														
Load radius (m)	2.85 and belo	w	3.6		3.9		4		4.5			5.5		5.99
Rated lifting capacity (kg)	4,050		3,180		2,930		2,4	,430		2,130		1,880		1,650
• 8.59-m boom	·													
Load radius (m)	3.6 and below	3.9	4.	5	5.0		5.5			6.5		7.0	7.5	8.37
Rated lifting capacity (kg)	3,130	2,930	2,4	130 2	2,130	1,880		1,650		1,480	1	1,350 1		1,080
• 10.97-m boom														
Load radius (m)	4.5 and below	, 5	5.0 6			7.0	7.0		8.0		9.0		10.0	10.75
Rated lifting capacity (kg)	2,030		1,830		0	1,230		1,030			880		780	730
• 13.34-m boom													I	
	r a and	0.0) 7.0		0	0	0	.0 10.0		0	11.0		10.0	13.12
Load radius (m)	5.0 and below	6.0		7.0	8.	0	9.	0	10	.0	11.0		12.0	10.12

NOTES FOR RATED LIFTING CAPACITIES : The mass of hook (50 kg), slings and all similarly used load handling devices must be added to the mass of the load. The above numerical values of total rated loads are based on crane strength only. The total rated loads based on stability may lower than those in the above table depending on the loading conditions and the types of the chassis.





Hydraulic Oil Cooler (OPTION)

Cools down hydraulic oil temperature for safe operation of hydraulic components and their longer service life. Saves costs of maintenance, repair, and part replacement. Possible causes of danger: if seals, hoses or cylinders are damaged, bursting hoses can cause injury to operators.



Note: Some specifications are subject to change



TADANO LTD. (International Sales Division)4-12, Kamezawa 2-chome, Sumida-ku Tokyo 130-0014, JapanPhone: +81-3-3621-7750 Fax: +81-3-3621-7785http://www.tadano.com/ E-mail: info@tadano.com

TADANO (THAILAND) CO., LTD. (Head Office/ Factory)500/70 Moo 2, T.Tasit, A. Pluak Daeng, Rayong 21140Phone: +66 (0) 33-01-0939 Fax: +66 (0) 33-01-0940http://www.tadanothailand.co.th/Email: tadanothailand.sales@tadano.com, tadanothailand.service@tadano.com